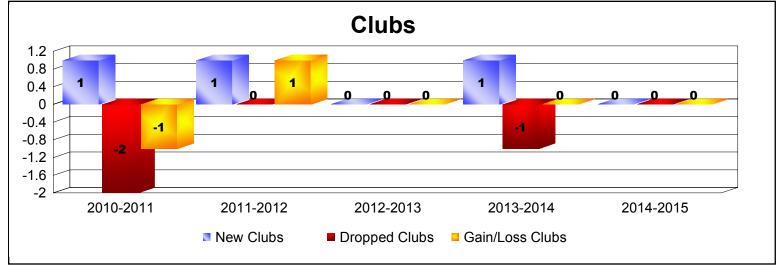
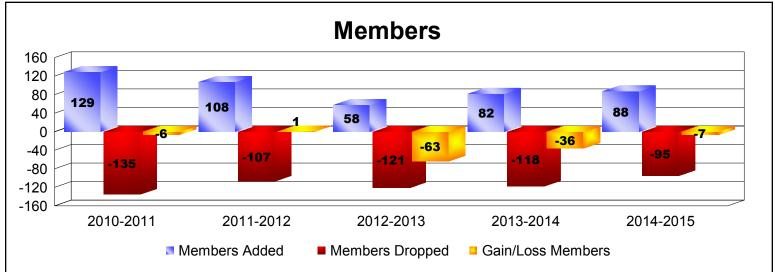
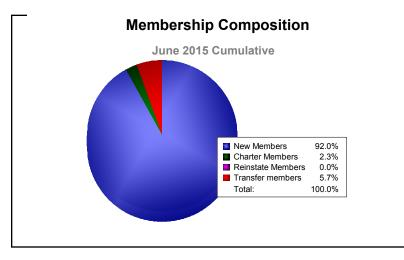
District 109 A

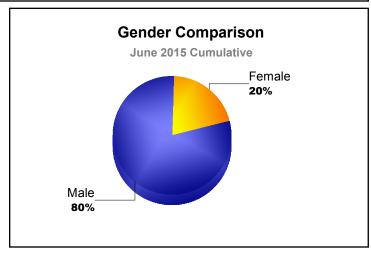
As of June 2015 Cumulative

Year	New Clubs	Dropped Clubs	Gain/ Loss Clubs	New Members	Charter Members	Reinstate Members	Transfer Members	Total Member Added	Total Members Dropped	Gain/ Loss Members
2010-2011	1	-2	-1	85	38	2	4	129	-135	-6
2011-2012	1	0	1	77	25	2	4	108	-107	1
2012-2013	0	0	0	52	0	5	1	58	-121	-63
2013-2014	1	-1	0	44	35	1	2	82	-118	-36
2014-2015	0	0	0	81	2	0	5	88	-95	-7
Average	1	-1	0	68	20	2	3	93	-115	-22









MBR0065 Page 1 of 1 7/23/2015 9:08:55AM